

Vishay Sprague

Aluminum Capacitors Little-Lytic Electrolytics

 30D + TE 1211	
100 UF 25 VDC	

QUICK REFERENCE DATA		
DESCRIPTION	VALUE	
Operating temperature	-40 °C to +105 °C	
Tolerance on C _R	G = + 75 %, - 10 % and F = + 50 %, - 10 %	
Ripple current	10 mA to 600 mA max. at 120 Hz, depending upon capacitance and voltage.	
Life validation test 2000 h at +85 °C	After test, capacitance value shall not have changed by more than ± 20 %, the equivalent series resistance in ohms shall not have exceeded 150 % of initial requirement and the leakage current shall not have exceeded the initial requirement.	
DC leakage current	Maximum DC leakage current at +25 °C for all capacitors is 15 µA, except units in case code DD, which is 15.8 µA.	
Shelf test 250 h at +85 °C, with no voltage applied	The capacitance and equivalent series resistance shall meet the initial requirements and the DC leakage current shall not exceed 300 % of the initial requirement.	

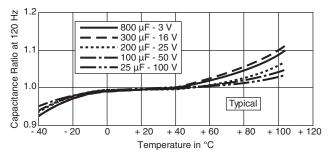
FEATURES

 Proven dependable performance in the industrial and electronic equipment with either transistor or modified electron-tube circuits



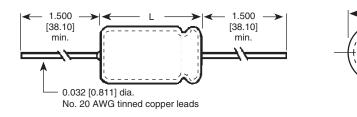
- All terminal connections welded, eliminating possibility of open or intermittent contacts occasionally found in pressure joints of conventional capacitors
- Superior in size, performance characteristics, shelf life, construction and reliability
- Metal-encased with clear plastic outer insulating sleeve
- Excellent circuit performance when used as coupling capacitors
- Minimum drain and long battery life when used in battery bypass applications
- Better performance under life test than most miniature aluminum electrolytic capacitors
- Axial lead
- Material categorization: for definitions of compliance please see <u>www.vishay.com/doc?99912</u>

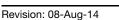
CAPACITANCE VS. TEMPERATURE



DIMENSIONS in millimeters		
CASE CODE	D	L
BA	6.3 ± 0.7	13.0 ± 1.4
BB	6.3 ± 0.7	17.5 ± 1.7
СВ	8.0 ± 0.6	17.5 ± 1.7
CC	8.0 ± 0.6	20.5 ± 1.8
DB	9.0 ± 0.7	17.5 ± 1.7
DC	9.0 ± 0.7	20.5 ± 1.8
DD	9.0 ± 0.7	24.0 ± 1.5
DF	9.0 ± 0.7	32.0 ± 1.5
DH	9.0 ± 0.7	38.0 ± 1.8

DIMENSIONS AND AVAILABLE FORMS





Document Number: 42042

THIS DOCUMENT IS SUBJECT TO CHANGE WITHOUT NOTICE. THE PRODUCTS DESCRIBED HEREIN AND THIS DOCUMENT ARE SUBJECT TO SPECIFIC DISCLAIMERS, SET FORTH AT www.vishay.com/doc?91000



ORDERING EXAMPLE

Order by distribution part no. Example: TE1055

Note

• For lead (Pb)-free/RoHS compliant products add the suffix "-E3" to the shortened Distribution part. no.

Example: TE1055-E3

Note

• For lead (Pb)-free/RoHS compliant products add the suffix "E3" to the standard OEM part no.

Example: 30D256G003BA2E3

CAPACITANCE	CASE CODE	DISTRIBUTOR	DESCRIPTOR
(μF)		PART NUMBER	PART NUMBER
4.0	3	WV _{DC}	
1.0	-	See 50 WV _{DC} listing	-
2.0	-	See 50 WV _{DC} listing	-
3.0	-	See 50 WV _{DC} listing	-
4.0	-	See 50 WV _{DC} listing	-
5.0	-	See 25 WV _{DC} listing	-
6.0	-	See 25 WV _{DC} listing	-
8.0	-	See 25 WV _{DC} listing	-
10.0	-	See 16 WV _{DC} listing	-
15.0	-	See 12 WV _{DC} listing	-
20.0	-	See 6 WV _{DC} listing	-
25.0	BA	TE1055	30D256G003BA2
50.0	-	See 6 WV _{DC} listing	-
75.0	-	See 6 WV _{DC} listing	-
100.0	СВ	TE1059.5	30D107G003CB2
200.0	CC	TE1064	30D207G003CC2
300.0	DC	TE1066	30D307G003DC2
500.0	DF	TE1068	30D507G003DF2
	6	WV _{DC}	
1.0	_	See 50 WV _{DC} listing	-
2.0	_	See 50 WV _{DC} listing	-
3.0	_	See 50 WV _{DC} listing	-
4.0	_	See 50 WV _{DC} listing	-
5.0	-	See 25 WV _{DC} listing	_
6.0	-	See 25 WV _{DC} listing	_
8.0	-	See 25 WV _{DC} listing	_
10.0	-	See 16 WV _{DC} listing	_
15.0	-	See 12 WV _{DC} listing	-
20.0	BA	TE1090	30D206G006BA2
25.0		See 16 WV _{DC} listing	-
35.0	BB	TE1093	30D356G006BB2
50.0	BB	TE1100	30D506G006BB2
75.0	CB	TE1101.5	30D756G006CB2
100.0	-	See 12 WV _{DC} listing	-
200.0	DC	TE1104	
250.0	DD	TE1104	
300.0	DD	TE1105	30D257G006DD2
			30D307G006DD2
400.0	DF	TE1107	30D407G006DF2
500.0 600.0	DH DH	TE1107.5 TE1108.5	30D507G006DH2 30D607G006DH2

Revision: 08-Aug-14

Document Number: 42042

For technical questions, contact: <u>aluminumcaps4@vishay.com</u> THIS DOCUMENT IS SUBJECT TO CHANGE WITHOUT NOTICE. THE PRODUCTS DESCRIBED HEREIN AND THIS DOCUMENT ARE SUBJECT TO SPECIFIC DISCLAIMERS, SET FORTH AT <u>www.vishay.com/doc?91000</u> www.vishay.com

VISHAY

Vishay Sprague

ΤE

ELECTRICAL DATA AND ORDERING INFORMATION				
CAPACITANCE (µF)	CASE CODE	DISTRIBUTOR PART NUMBER	DESCRIPTOR PART NUMBER	
	12	2 WV _{DC}		
1.0	-	See 50 WV _{DC} listing	-	
2.0	-	See 50 WV _{DC} listing	-	
3.0	-	See 50 WV _{DC} listing	-	
4.0	-	See 50 WV _{DC} listing	-	
5.0	-	See 25 WV _{DC} listing	-	
6.0	-	See 25 WV _{DC} listing	-	
8.0	-	See 25 WV _{DC} listing	-	
10.0	-	See 16 WV _{DC} listing	-	
15.0	BA	TE1129	30D156G012BA2	
20.0	-	See 16 WV _{DC} listing	-	
25.0	-	See 16 WV _{DC} listing	-	
50.0	-	See 16 WV _{DC} listing	-	
60.0	СВ	TE1133.5	30D606G012CB2	
75.0	-	See 16 WV _{DC} listing	-	
100.0	CC	TE1135	30D107G012CC2	
150.0	-	See 16 WV _{DC} listing	-	
200.0	-	See 16 WV _{DC} listing	_	
250.0	-	See 16 WV _{DC} listing	-	
290.0	DF	TE1139	30D297G012DF2	
	16	WV _{DC}		
1.0	-	See 50 WV _{DC} listing	-	
2.0	-	See 50 WV _{DC} listing	-	
3.0	-	See 50 WV _{DC} listing	-	
4.0	-	See 50 WV _{DC} listing	-	
5.0	-	See 25 WV _{DC} listing	-	
6.0	-	See 25 WV _{DC} listing	-	
8.0	-	See 25 WV _{DC} listing	-	
10.0	BA	TE1155	30D106G016BA2	
15.0	-	See 25 WV _{DC} listing	-	
20.0	BB	TE1157	30D206G016BB2	
25.0	BB	TE1157.1	30D256G016BB2	
30.0	_	See 25 WV _{DC} listing	-	
35.0	_	See 25 WV _{DC} listing	-	
50.0	СВ	TE1160	30D506G016CB2	
75.0	CC	TE1161	30D756G016CC2	
100.0	DC	TE1162	30D107G016DC2	
150.0	DD	TE1163	30D157G016DD2	
200.0	DF	TE1164	30D207G016DF2	
250.0	DF	TE1164.5	30D257G016DF2	
300.0	DH	TE1165.5	30D307G016DH2	
350.0	DH	TE1166	30D357G016DH2	

Revision: 08-Aug-14

3 For technical questions, contact: <u>aluminumcaps4@vishay.com</u> Document Number: 42042

THIS DOCUMENT IS SUBJECT TO CHANGE WITHOUT NOTICE. THE PRODUCTS DESCRIBED HEREIN AND THIS DOCUMENT ARE SUBJECT TO SPECIFIC DISCLAIMERS, SET FORTH AT www.vishay.com/doc?91000

Vishay Sprague

ΤE

www.vishay.com

VISHAY

LECTRICAL DATA AND ORDERING INFORMATION			
CAPACITANCE (μF)	CASE CODE	DISTRIBUTOR PART NUMBER	DESCRIPTOR PART NUMBER
	25	WV _{DC}	
1.0	-	See 50 WV _{DC} listing	-
2.0	-	See 50 WV _{DC} listing	-
3.0	-	See 50 WV _{DC} listing	-
4.0	-	See 50 WV _{DC} listing	-
5.0	BA	TE1202	30D505G025BA2
6.0	BA	TE1203	30D605G025BA2
8.0	BA	TE1203.5	30D805G025BA2
10.0	BB	TE1204	30D106G025BB2
15.0	BB	TE1205	30D156G025BB2
20.0	СВ	TE1206	30D206G025CB2
25.0	СВ	TE1207	30D256G025CB2
30.0	СВ	TE1207.5	30D306G025CB2
35.0	СВ	TE1208	30D356G025CB2
50.0	CC	TE1209	30D506G025CC2
75.0	DC	TE1210	30D756G025DC2
100.0	DD	TE1211	30D107G025DD2
150.0	DF	TE1212	30D157G025DF2
200.0	DH	TE1213	30D207G025DH2
	50	WV _{DC}	
1.0	BA	TE1300	30D105G050BA2
2.0	BA	TE1301	30D205G050BA2
3.0	BA	TE1302	30D305G050BA2
4.0	ВА	TE1302.1	30D405G050BA2
5.0	BB	TE1303	30D505G050BB2
6.0	BB	TE1303.1	30D605G050BB2
8.0	BB	TE1303.3	30D805G050BB2
10.0	СВ	TE1304	30D106G050CB2
15.0	CB	TE1304.2	30D156G050CB2
20.0	CC	TE1305	30D206G050CC2
25.0	CC	TE1305.5	30D256G050CC2
35.0	DC	TE1306	30D356G050DC2
50.0	DD	TE1307	30D506G050DD2
75.0	DF	TE1307	30D756G050DF2
100.0	DH	TE1309	30D107G050DH2
100.0) WV _{DC}	30010700300112
1.0	BA	TE1400	30D105F100BA2
2.0	BB	TE1401	30D205F100BB2
3.0	CB	TE1402	30D305F100CB2
4.0	CB	TE1403	30D405F100CB2
5.0	<u> </u>	TE1404	30D505F100CC2
10.0	DC	TE1407	30D106F100DC2
15.0	DD	TE1408	30D156F100DD2
20.0	DF	TE1409	30D206F100DF2
25.0	DH	TE1410	30D256F100DH2
30.0	DH	TE1411	30D306F100DH2
		WV _{DC}	
1.0	BA	TE1500	30D105F150BA2
2.0	BB	TE1501	30D205F150BB2
3.0	СВ	TE1502	30D305F150CB2
4.0	CC	TE1503	30D405F150CC2
5.0	CC	TE1504	30D505F150CC2
8.0	DC	TE1506	30D805F150DC2
10.0	DD	TE1507	30D106F150DD2
15.0	DF	TE1508.1	30D156F150DF2
20.0	DH	TE1509	30D206F150DH2

Document Number: 42042

For technical questions, contact: <u>aluminumcaps4@vishay.com</u> THIS DOCUMENT IS SUBJECT TO CHANGE WITHOUT NOTICE. THE PRODUCTS DESCRIBED HEREIN AND THIS DOCUMENT ARE SUBJECT TO SPECIFIC DISCLAIMERS, SET FORTH AT <u>www.vishay.com/doc?91000</u>



Vishay

Disclaimer

ALL PRODUCT, PRODUCT SPECIFICATIONS AND DATA ARE SUBJECT TO CHANGE WITHOUT NOTICE TO IMPROVE RELIABILITY, FUNCTION OR DESIGN OR OTHERWISE.

Vishay Intertechnology, Inc., its affiliates, agents, and employees, and all persons acting on its or their behalf (collectively, "Vishay"), disclaim any and all liability for any errors, inaccuracies or incompleteness contained in any datasheet or in any other disclosure relating to any product.

Vishay makes no warranty, representation or guarantee regarding the suitability of the products for any particular purpose or the continuing production of any product. To the maximum extent permitted by applicable law, Vishay disclaims (i) any and all liability arising out of the application or use of any product, (ii) any and all liability, including without limitation special, consequential or incidental damages, and (iii) any and all implied warranties, including warranties of fitness for particular purpose, non-infringement and merchantability.

Statements regarding the suitability of products for certain types of applications are based on Vishay's knowledge of typical requirements that are often placed on Vishay products in generic applications. Such statements are not binding statements about the suitability of products for a particular application. It is the customer's responsibility to validate that a particular product with the properties described in the product specification is suitable for use in a particular application. Parameters provided in datasheets and/or specifications may vary in different applications and performance may vary over time. All operating parameters, including typical parameters, must be validated for each customer application by the customer's technical experts. Product specifications do not expand or otherwise modify Vishay's terms and conditions of purchase, including but not limited to the warranty expressed therein.

Except as expressly indicated in writing, Vishay products are not designed for use in medical, life-saving, or life-sustaining applications or for any other application in which the failure of the Vishay product could result in personal injury or death. Customers using or selling Vishay products not expressly indicated for use in such applications do so at their own risk. Please contact authorized Vishay personnel to obtain written terms and conditions regarding products designed for such applications.

No license, express or implied, by estoppel or otherwise, to any intellectual property rights is granted by this document or by any conduct of Vishay. Product names and markings noted herein may be trademarks of their respective owners.

Material Category Policy

Vishay Intertechnology, Inc. hereby certifies that all its products that are identified as RoHS-Compliant fulfill the definitions and restrictions defined under Directive 2011/65/EU of The European Parliament and of the Council of June 8, 2011 on the restriction of the use of certain hazardous substances in electrical and electronic equipment (EEE) - recast, unless otherwise specified as non-compliant.

Please note that some Vishay documentation may still make reference to RoHS Directive 2002/95/EC. We confirm that all the products identified as being compliant to Directive 2002/95/EC conform to Directive 2011/65/EU.

Vishay Intertechnology, Inc. hereby certifies that all its products that are identified as Halogen-Free follow Halogen-Free requirements as per JEDEC JS709A standards. Please note that some Vishay documentation may still make reference to the IEC 61249-2-21 definition. We confirm that all the products identified as being compliant to IEC 61249-2-21 conform to JEDEC JS709A standards.