Control Station2 Position - Plastic





RoHS Compliant

General Characteristics

Products	Control stations			
Reference standard	IEC 60947-5-1, EN 60947-5-1, IEC 337-1, CSA C-22-2 n° 14			
Protection degree	IP 65/IP 66 (as per IEC), NEMA 4/4X (special version)			
Ambient temperature	-40°C to +70°C (storage) -25°C to +70°C (working)			
Vibration resistance	15g (40 to 500Hz) conforming to IEC 68-2-6			
Shock resistance	Push button : 70g Mushroom head push buttons : 15g Selector switches : 200g Conforming to IEC 68-2-27			
Material and colour	Thermoplastic - grey lid and black base for 2 way Aluminium die-cast - grey lid and dark grey base			
Cable entry	Knock-outs provided			

General Characteristics

Products	Push buttons, selector switches, latching mushroom head push buttons, pilot lights and illuminated push buttons			
Reference standard	IEC 947-5-1/EN 60947-5-1, CSA C-22-2 n° 14			
Protection degree	IP 65 according to IEC 947-1			
Pollution degree	3			
Temperature	-40°C to +70°C (storage) -25°C to +70°C (working)			
Vibration resistance	Mushroom head push buttons: 8gn Other push buttons and pilot lights: 15g (40 to 500Hz) conforming to IEC 68-2-6			
Shock resistance	Push buttons : 70gn Mushroom head push buttons : 15gn Selector switches : 200gn Conforming to IEC 68-2-27			
Working position	All working positions are allowed			
Mechanical life	Push buttons and selector switches 1 million operations, emergency mushroom push buttons 300,000 operations			

www.element14.com www.farnell.com www.newark.com

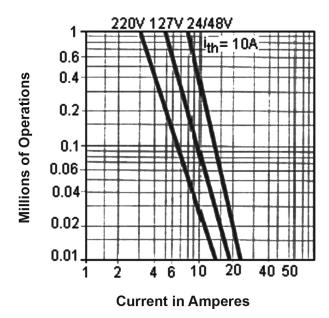


Control Station2 Position - Plastic



Contact Elements Characteristics

Rated thermal current	I _{th} 10A		
Rated insulation Voltage	U _i 500V conforming to IEC 947		
Insulation category	Group C conforming to NF C20-040, V DE 0110		
Operating force	Push buttons - 1 'NO' = 10N, 1 'NC' = 8N Additional contacts - 'NO' = +5N, 'NC' = +3N		
Dielectric strength	2.5kV for 1 minute		
Insulation resistance	2MΩ minimum (500 V DC)		
Initial contact resistance	≤ 25mΩ		
Shot circuits protection	10A 500V, cartridge fuse gI or N conforming to IEC 337-1		
Terminal reference	Conforming to CENELEC EN 50013		
Connections	On screw with non losable plate lamp Sec, 2.5mm² maximum (14AWG)		
Contact operation	Self cleaning type, slow action, positive opening		
Operation frequency	3,600 operations per hour		
Utilization category	AC 15 (DC 13)		
Rated power Conforming to IEC 947-5-1 Load factor : 0.5 AC supply (50/60 Hz)	DC supply Power broken in watts for 1 million operations Voltage : 24V 48V 120V Inductive load : 65W 48W 40W		





Control Station2 Position - Plastic



AC Ratings, Inductive - NEMA A600

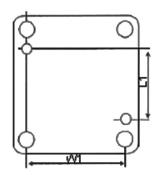
35% Power Factor

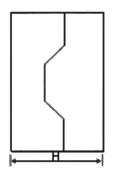
Volts	Makes Amperes	VA	Break Amperes	VA	Continuous Carrying Amperes	Resistive 75% Power Factor Make, Break and Continuous Amperes
120	60	7,200	6			
240	30		3	720	10	10
480	15		1.5	120	10	10
600	12		1.2			

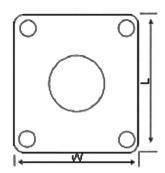
DC Ratings, NEMA Type Q600

Inductive and Resistive

Volts	Make and Break	Continuous
125	55	
250	0.27	2.5
600	0.10	







	Plastic			
	2 Hole (inch/mm)			
Н	2.1/51			
W	2.68/68			
L	4.09/104			
W1	2.13/54			
L1	2.68/68			
W L W1	2.68/68 4.09/104 2.13/54			

Part Number Table

Description	No of Holes	Colour		Part Number
Bescription		Lid	Base	T art Number
22mm Switches 2 Hole Plastic+R/G	2	Grey	Black	RC2PGR

Important Notice: This data sheet and its contents (the "Information") belong to the members of the Premier Farnell group of companies (the "Group") or are licensed to it. No licence is granted for the use of it other than for information purposes in connection with the products to which it relates. No licence of any intellectual property rights is granted. The Information is subject to change without notice and replaces all data sheets previously supplied. The Information supplied is believed to be accurate but the Group assumes no responsibility for its accuracy or completeness, any error in or omission from it or for any use made of it. Users of this data sheet should check for themselves the Information and the suitability of the products for their purpose and not make any assumptions based on information included or omitted. Liability for loss or damage resulting from any reliance on the Information or use of it (including liability resulting from negligence or where the Group was aware of the possibility of such loss or damage arising) is excluded. This will not operate to limit or restrict the Group's liability for death or personal injury resulting from its negligence. Multicomp is the registered trademark of the Group. © Premier Farnell plc 2012.

www.element14.com www.farnell.com www.newark.com

